

Activity Book Old Testament 2 LESSON 7





"Blessed are the peacemakers, for they shall be called sons of God" (Matthew 5:9).





Situation and Conflict Activity

Instructions: Print and cut out the smiley and frowny faces and laminate them for future use. Give each student a smiley and frowny face. Show them the pictures of conflict and peace that are on the following pages. Ask the children to show their approval or disapproval of the behaviors by showing their "happy faces" or their "sad faces." Also, the teacher can have the children make their own smiley and sad faces on paper plates.











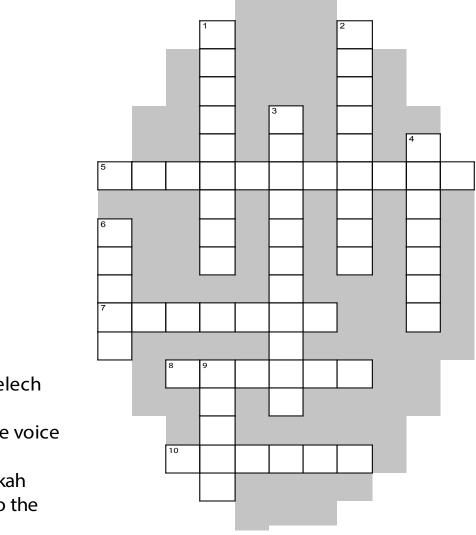








Isaac the Peacemaker Crossword Puzzle



Across


- 5. Who was Abimelech the king of?
- 7. Who obeyed the voice of the Lord?
- 8. Isaac said Rebekah was his _____ to the men of Gerar.
- 10. There was a _____ in the land.



Down


- 1. What king did Isaac go to?
- Rebekah was______. This is why the men wanted Rebekah.
- 3. "And I will make your _____ multiply as the stars of heaven."

- 4. Who was Isaac's wife?
- 6. Where did Isaac dwell?
- The Lord appeared to
 _____ and told
 him not to go down to
 Egypt.





Isaac Caricature





Isaac the Peacemaker

Instructions: As you search for and circle the words from the word bank, think about what those words have to do with the lesson.

G	Х	Ρ	Κ	R	Н	U	F	Н	Ζ	J	L	А	С	0
G	Κ	U	Н	Н	Μ	Y	L	V	Ρ	F	Ι	В	Ν	S
R	Ε	G	0	I	Μ	W	L	R	Κ	Y	V	U	Ν	Е
В	Т	V	Т	Е	L	W	Ν	А	J	Μ	Е	В	С	S
Y	Η	J	Ρ	R	U	Ι	Μ	Е	Α	Ρ	S	Ι	L	I
G	G	L	Т	Е	А	D	S	Ρ	Е	Е	Т	0	Κ	Μ
Н	I	I	U	Κ	W	D	W	Т	Т	Μ	0	Q	Κ	0
0	F	А	Т	А	Е	S	Κ	Ρ	Ι	Q	С	Ρ	А	R
Ρ	Μ	Y	U	Μ	L	Κ	S	0	С	Ν	Κ	W	Ε	Ρ
J	С	F	F	Е	L	Х	R	Η	Ρ	Y	Е	W	Ν	F
Y	А	Х	Ζ	С	S	Н	Е	R	L	Т	Ν	S	I	Ρ
W	А	L	D	А	G	Е	R	А	R	А	Н	U	Μ	Κ
W	S	Μ	Μ	Е	Н	J	R	Е	R	Е	S	Ζ	А	L
S		G	Q	Ρ	0	Т	В	Κ	Q	R	V	R	F	С
В	Х	В	Ν	S	Т	С	G	Q	Т	Т	L	Μ	V	F

Isaac peacemaker famine wells Gerar treaty Philistines fight livestock promises



Isaac the Peacemaker Answer Keys



